
# Honeywell



Hall-effect Rotary Position Sensors
RTY Series with Integral Actuator
RTP Series with External Actuator



# RTY Series and RTP Series Hall-effect Rotary Position Sensors

The RTY Series and RTP Series Hall-effect Rotary Position Sensors provide non-contact sensing in harsh transportation and industrial applications at a competitive cost.

- RTY Series: These shaft activated products are available in two versions: an integral shaft with or without a lever. The lever may allow customers to reduce the number of mechanical linkages required for their applications, which may reduce the cost of the overall customer solution.
- RTP Series: Takes non-contact sensing to the next level by separating the magnet from the sensor body. The absence of the actuator shaft removes the wear and tear on the bearings caused by radial forces. A choice of a bare or a housed magnet is available.

These products use a magnetically biased, Hall-effect integrated circuit (IC) to sense rotary movement of the actuator over a set operating range. Rotation of the actuator changes the magnet's position relative to the IC. The resulting flux density change is converted to a linear output.

The IC, together with conditioning and protection circuitry, is sealed in an IP69K-qualified rugged package for durability in most harsh environments.

Eight operating ranges from 50° to 360° are tolerant to over-travel and allow use in most common applications. Low voltage and high voltage versions cover an input voltage range of 4.5 Vdc to 30 Vdc.

Honeywell's industry-leading capabilities in research and development provide the customer with known quality and support.

#### **Features**

- True, non-contact operation
- 35 M cycle product life (RTY Series); unlimited rotation (RTP Series)
- Solid-state Hall-effect technology
- Rugged IP69K-sealed package with integral connector
- Automotive-grade EMI/EMC testing, integrated reverse polarity, and short circuit protection
- Industry-standard AMP termination, 32 mm mounting pitch,
   North American or European pinout styles, and compact package
- Eight operating ranges up to 360°

#### Potential Applications

#### **TRANSPORTATION**

- Position and movement detection (pedals, throttles, gear shift, levers, steering, linkages, and hitches) in trucks, buses, off-road vehicles, cranes, and industrial/ construction/agricultural vehicles and equipment)
- Suspension/kneeling position (buses, trucks)
- Tilt/trim position (boat engines, tilling equipment)

#### **INDUSTRIAL**

- Valve control
- HVAC damper control
- Irrigation equipment pivot control

**Table 1. Electrical Specifications** 

Observatoristis	RTYS	eries	RTP Series		
Characteristic	LV (Low Voltage) HV (High Voltage)		LV (Low Voltage)	HV (High Voltage)	
Supply voltage	5 ±0.5 Vdc	10 Vdc to 30 Vdc	5 ±0.5 Vdc	10 Vdc to 30 Vdc	
Supply current: normal during output to ground short	20 mA max. 25 mA max.	32 mA max. 47 mA max.	20 mA max. 25 mA max.	32 mA max. 47 mA max.	
Output: standard inverted	0.5 Vdc to 4.5 Vdc ratiometric 4.5 Vdc to 0.5 Vdc ratiometric	0.5 Vdc to 4.5 Vdc non-ratiometric 4.5 Vdc to 0.5 Vdc non-ratiometric	0.5 Vdc to 4.5 Vdc ratiometric 4.5 Vdc to 0.5 Vdc ratiometric	0.5 Vdc to 4.5 Vdc non-ratiometric 4.5 Vdc to 0.5 Vdc non-ratiometric	
Output signal delay	4 ms typ.				
Overvoltage protection	10 Vdc	-	10 Vdc	-	
Reverse polarity protection	-10 Vdc	-30 Vdc	-10 Vdc	-30 Vdc	
Output to ground short circuit protection	continuous				
Resolution	12 bit				
Output load resistance (pull down to ground)	10 kOhm typ.				
EMI: radiated immunity	100 V/m per ISO11452-2 from 200 MHz to 1000 MHz		100 V/m per ISO11452-2 from 200 MHz to 1000 MHz		
conducted immunity	100 mA BCI per ISO11452-4 from 1 MHz to 200 MHz	100 mA BCI per ISO11452-4 from 1 MHz to 400 MHz	100 mA BCI per ISO11452-4 from 1 MHz to 200 MHz	100 mA BCI per ISO11452-4 from 1 MHz to 400 MHz	
EMC		exceeds CE requirements			

**Table 2. Mechanical Specifications** 

Characteristic	RTY	Series	RTP Series		
Characteristic	LV (Low Voltage)	HV (High Voltage)	LV (Low Voltage)	HV (High Voltage)	
Expected life	35 M cycles		infinite rotation		
Air gap: bare magnet actuator housed magnet actuator misalignment	_ _ _		3,00 mm ±0.5 mm [0.12 in ±0.02 in] 2,00 mm ±0.5 mm [0.08 in ±0.02 in] 2,00 mm [0.08 in] max.		
Material: shaft magnet sensor housing housed magnet overmold sensor/housed magnet bushing sensor bushing	stainless steel  — PBT plastic  — — — stainless steel		NdFeB PBT plastic PPS plastic brass		
Mating connector		AMP Supers	uperseal 282087-1		
Mechanical end stop		n	no		
Mounting screw sizes: sensor to mounting surface	0 ,	ss steel M5 screws and n] OD washers	0 ,	steel M4 X 0.7 screws and a] OD washers	
lever to mounting surface	non-magnetic stainless steel M6 screws,		_		
housed magnet actuator to actuator mounting shaft	non-magnetic, stainless steel M3 X C				
Approvals	CE				

# RTY Series and RTP Series

**Table 3. Environmental Specifications** 

Characteristic	RTY Series		RTP Series		
Gnaracteristic	LV (Low Voltage)	HV (High Voltage)	LV (Low Voltage)	HV (High Voltage)	
Operating temperature range	-40 °C to 125 °C [-40 °F to 257 °F]				
Ingress protection	IP69K				
Media compatibility	heavy transportation fluids				
Shock <sup>1</sup>	50 G peak				
Vibration <sup>1</sup>	20 G peak				
Salt fog	concentration 5% ±1% for 240 hr per SAE J1455 Section 4.3.3.1 (at 5.0 Vdc, 38 °C [100 F °])		bare magnet: 96 hr for as per ASTM B117 housed magnet: 240 hr per ASTM B117		

<sup>&</sup>lt;sup>1</sup> Does not apply RTY Series sensor shaft with lever.



#### **NOTICE**

Ferrous material or magnet material more than 300 Gauss within 10 mm [0.39 in] from sensor boundary may impact sensor performance.

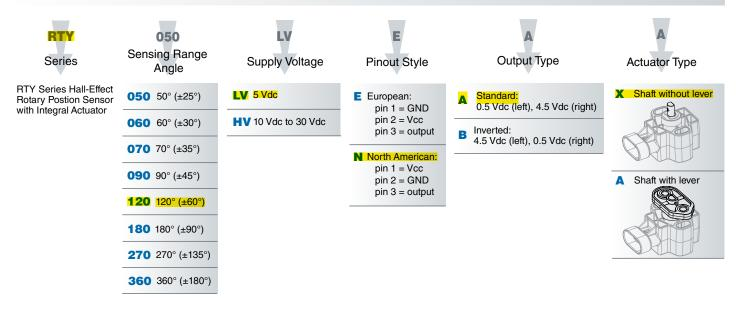
Figure 1. All Available Configurations

Series	Actuator Type	Series	Actuator Type
	Integral shaft without lever		Separate bare magnet
RTY	Integral shaft with lever	RTP -	Separate housed magnet

Figure 2. Product Nomenclature

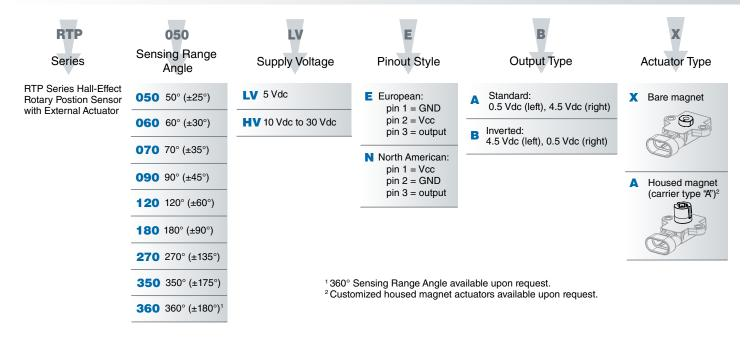
#### **RTY Series**

For example, **RTY050LVEAA** defines an RTY Series Hall-Effect Rotary Position Sensor, 50° (±25°) sensing range angle, 5 Vdc supply voltage, European pinout style, 4.5 Vdc (left), 0.5 Vdc (right) output type, shaft without lever actuation type



#### **RTP Series**

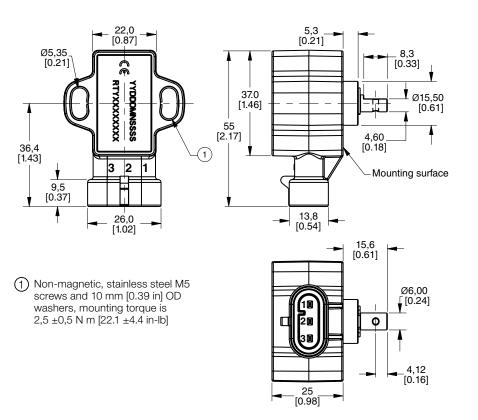
For example, **RTP050LVEBX** defines an RTP Series Hall-Effect Rotary Position Sensor, 50° (±25°) sensing range angle, 5 Vdc supply voltage, European pinout style, inverted 4.5 Vdc (left), 0.5 Vdc (right) output type, bare magnet actuator type



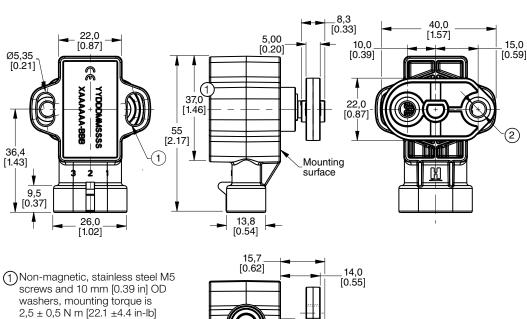
### RTY Series and RTP Series

Figure 3. RTY Series Mounting Dimensions (For reference only: mm [in.])

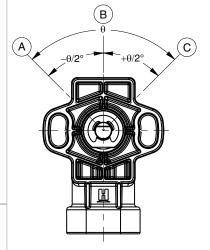
#### **Sensor without lever**



#### Sensor with lever



#### Output diagram



#### **Standard Output**

- (A) = Left output: 0.5 Vdc
- (B) = Zero reference
- (C) = Right output: 4.5 Vdc

#### **Inverted Output**

- (A) = Left output: 4.5 Vdc
- (B) = Zero reference
- © = Right output: 0.5 Vdc

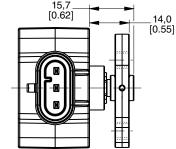
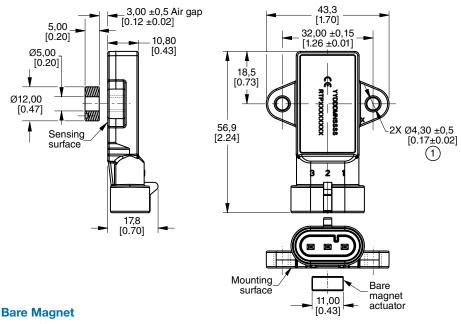
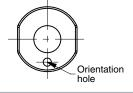


Figure 4. RTP Series Mounting Dimensions (For reference only: mm [in].)

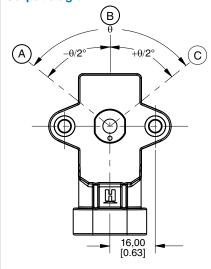
#### Sensor with bare magnet actuator





(1) Non-magnetic, stainless steel M4 X 0.7 screws and 8 mm [0.39 in] OD washers, torque is 2,0  $\pm$ 0,2 N m [17.7 ±1.8 in-lb].

#### **Output diagram**



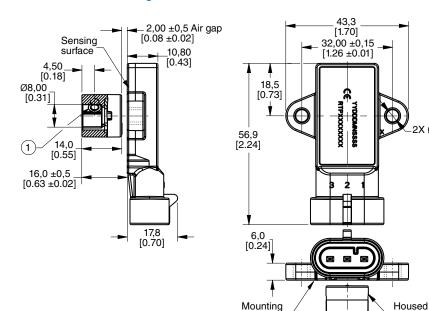
#### **Standard Output**

- (A) = Left output: 0.5 Vdc
- = Zero reference
- (C) = Right output: 4.5 Vdc

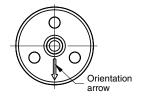
#### **Inverted Output**

- (A) = Left output: 4.5 Vdc
- (B) = Zero reference
- (C) = Right output: 0.5 Vdc

#### Sensor with housed magnet actuator



#### **Housed Magnet**



(1) Non-magnetic, stainless steel M3 X 0.5 plain cup point set screws, torque is 0,5 N m to 0,6 N m [4.42 in-lb to 5.31 in-lb]

Ø15,00

[0.59]

(2) Non-magnetic, stainless steel M4 X 0.7 screws and 8 mm [0.31 in] OD washers, torque is 2,0  $\pm$ 0,2 N m [17.7 ±1.8 in-lb].

surface

#### **Output Diagram**

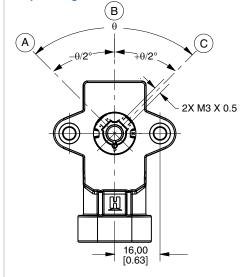
2X Ø4,30 ±0,5

magnet

actuator

[0.17±0.02]

(2)



#### **Standard Output**

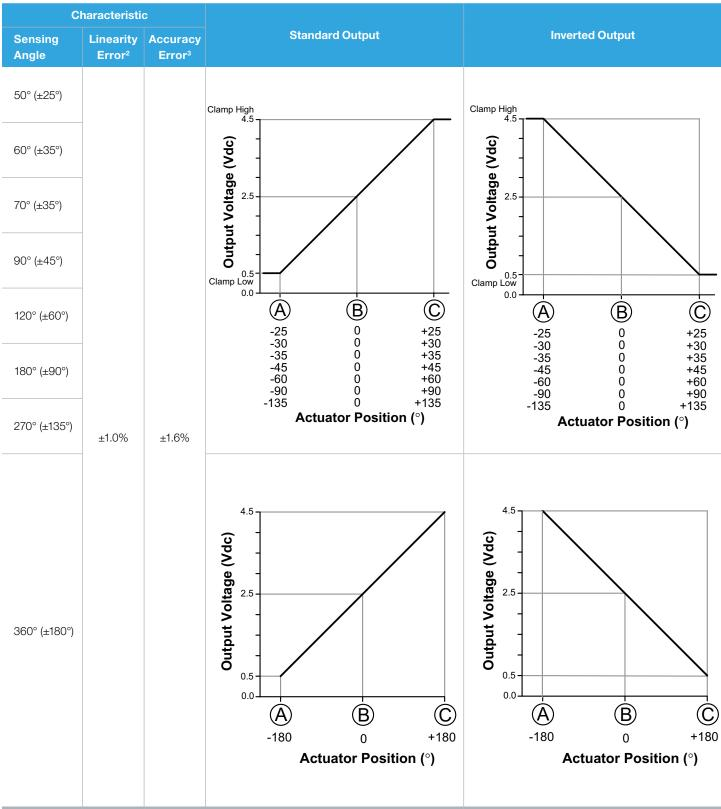
- = Left output: 0.5 Vdc
- = Zero reference
- (C) = Right output: 4.5 Vdc

#### **Inverted Output**

- (A) = Left output: 4.5 Vdc
- (B) = Zero reference
- (C) = Right output: 0.5 Vdc

### RTY Series and RTP Series

Table 4 RTY Series Functional Characteristics<sup>1</sup>

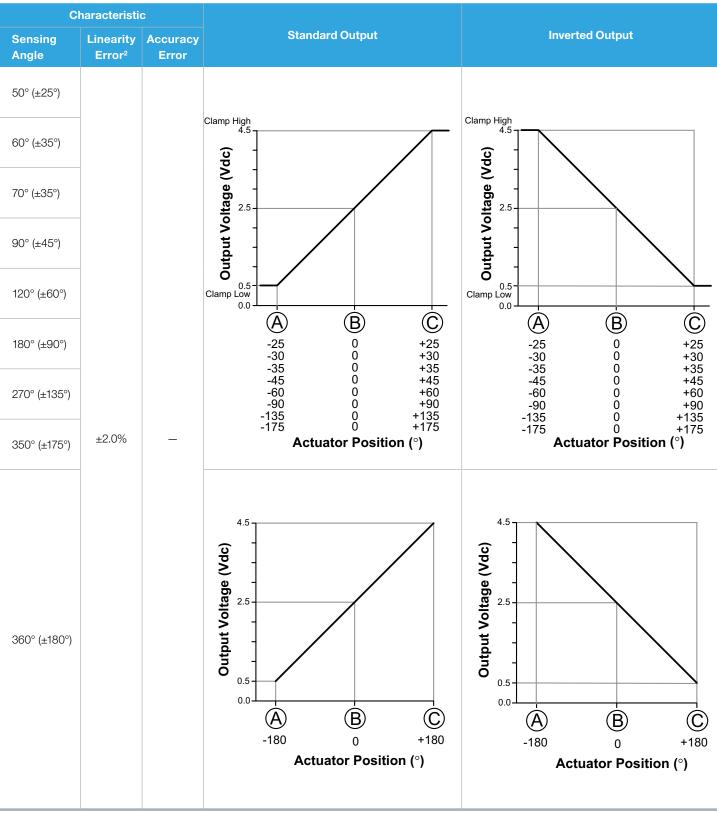


<sup>&</sup>lt;sup>1</sup> See Figure 3 for references to (A) (B) (C).

<sup>&</sup>lt;sup>2</sup> Linearity error is the deviation of the measured value from the best fit line and is the quotient of the measured output ratio deviation from the best fit line at the measured temperature to the best fit line output ratio span at the measured temperature.

<sup>&</sup>lt;sup>3</sup> Accuracy is measured as a deviation from the index line, where the index line is defined as the line with the ideal slope and sensor output voltage corrected at 0° position for its ideal value at 25 °C ±5 °C. Accuracy is valid only when the sensor output is correct at 0° position for its ideal value in the application.

Table 5. RTP Series Functional Characteristics<sup>1</sup>



<sup>&</sup>lt;sup>1</sup> See Figure 4 for references to (A) (B) (C).

<sup>&</sup>lt;sup>2</sup> Linearity error is the deviation of the measured value from the best fit line and is the quotient of the measured output ratio deviation from the best fit line at the measured temperature to the best fit line output ratio span at the measured temperature.

#### **ADDITIONAL INFORMATION**

The following associated literature is available at sensing.honeywell.com:

- Product Range Guide
- Product Line Guide
- Installation Instructions
- Application Note

# ▲ WARNING PERSONAL INJURY

**DO NOT USE** these products as safety or emergency stop devices or in any other application where failure of the product could result in personal injury.

Failure to comply with these instructions could result in death or serious injury.

#### **AWARNING**

#### MISUSE OF DOCUMENTATION

- The information presented in this datasheet is for reference only. Do not use this document as a product installation guide.
- Complete installation, operation, and maintenance information is provided in the instructions supplied with each product.

Failure to comply with these instructions could result in death or serious injury.

#### WARRANTY/REMEDY

Honeywell warrants goods of its manufacture as being free of defective materials and faulty workmanship. Honeywell's standard product warranty applies unless agreed to otherwise by Honeywell in writing; please refer to your order acknowledgement or consult your local sales office for specific warranty details. If warranted goods are returned to Honeywell during the period of coverage, Honeywell will repair or replace, at its option, without charge those items it finds defective. The foregoing is buyer's sole remedy and is in lieu of all other warranties, expressed or implied, including those of merchantability and fitness for a particular purpose. In no event shall Honeywell be liable for consequential, special, or indirect damages.

While we provide application assistance personally, through our literature and the Honeywell website, it is up to the customer to determine the suitability of the product in the application.

Specifications may change without notice. The information we supply is believed to be accurate and reliable as of this printing. However, we assume no responsibility for its use.

#### Find out more

Honeywell serves its customers through a worldwide network of sales offices, representatives and distributors. For application assistance, current specifications, pricing or name of the nearest Authorized Distributor, contact your local sales office.

To learn more about Honeywell Sensing and Productivity Solutions' products, call +1-815-235-6847 or 1-800-537-6945, visit sensing.honeywell.com, or e-mail inquiries to info.sc@honeywell.com

Sensing and Productivity Solutions Honeywell 9680 Old Bailes Road Fort Mill, SC 29707 honeywell.com



# **Mouser Electronics**

Authorized Distributor

Click to View Pricing, Inventory, Delivery & Lifecycle Information:

# Honeywell:

RTY050LVEAX RTY050HVEAX	RTY050LVNAX	RTY050HVNAX	RTY060LVEAX	RTY060HVEAX	RTY060LVNAX
RTY060HVNAX RTY070LVEAX	RTY070HVEAX	RTY070LVNAX	RTY070HVNAX	RTY090LVEAX	RTY090HVEAX
RTY090LVNAX RTY090HVNAX	RTY120LVEAX	RTY120HVEAX	RTY120LVNAX	RTY120HVNAX	RTY180LVEAX
RTY180HVEAX RTY180LVNAX	RTY180HVNAX	RTY270LVEAX	RTY270HVEAX	RTY270LVNAX	RTY270HVNAX
RTY360LVEAX RTY360HVEAX	RTY360LVNAX	RTY360HVNAX	RTY180LVEAA	RTY360LVNAA	RTY090LVNAA
RTY360HVEAA RTY180LVNBX	RTY090HVNBX	RTY090LVEAA	RTY360HVNAA	RTY180HVEAA	RTY360LVEBA
RTY180HVNAA RTY090HVEAA	RTY180HVNBX	RTY090LVEBA	RTY090HVEBX	RTY360LVEBX	RTY090LVNBX
RTY360HVNBA RTY180LVNBA	RTY090HVNBA	RTY180LVNAA	RTY360HVEBX	RTY360HVNBX	RTY180LVEBX
RTY180HVEBA RTY360LVEAA	RTY360LVNBA	RTY180HVEBX	RTY090HVNAA	RTY180HVNBA	RTY090LVNBA
RTY360HVEBA RTY360LVNBX	RTY090LVEBX	RTY180LVEBA	RTY090HVEBA	RTP050LVEAA	RTP050HVEAA
RTP050LVNAA RTP050HVNAA	RTP060LVEAA	RTP060HVEAA	RTP060LVNAA	RTP060HVNAA	RTP070LVEAA
RTP070HVEAA RTP070LVNAA	RTP070HVNAA	RTP090LVEAA	RTP090HVEAA	RTP090LVNAA	RTP090HVNAA
RTP120LVEAA RTP120HVEAA	RTP120LVNAA	RTP120HVNAA	RTP180LVEAA	RTP180HVEAA	RTP180LVNAA
RTP180HVNAA RTP270LVEAA	RTP270HVEAA	RTP270LVNAA	RTP270HVNAA	RTP350LVEAA	RTP350HVEAA
RTP350LVNAA RTP350HVNAA					