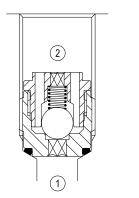
RE 18329-60/10.10

Insert type Check, ball type

VUL1 0T.U4.01.00 - Y - Z



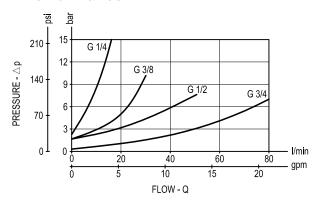




Description

When pressure at 1 rises above the spring bias pressure, the poppet is lifted and flow allowed from 1 to 2. The valve is closed (checked) from 2 to 1. Precision machining allow virtually leak-free performance in the checked condition. These valves have to be mounted as indicated.

Performance



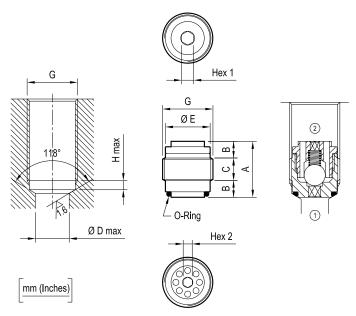
Technical data

Max. operating pressu	ıre bar (psi)	210 (3000)		
Max. flow	l/min. (gpm)	see "performance" graph		
Max. internal leakage	drops/min.	5		
Fluid temperature ran	ge °C (°F)	-30 to 100 (-22 to 212)		
Installation torque	Nm (ft-lbs)	see "Dimensions" table		
Weight	kg (lbs)	see "Dimensions" table		
Special cavity		see "Dimensions"		
Seal kit (*)	code material no.	see "Dimensions" table		
Fluids		Mineral-based or synthetics with lubricating properties at viscosities of 5 to 800 mm ² /s (cSt)		
Filtration		Nominal value max. 10µm (NAS 8) ISO 4406 19/17/14		
Other Technical Data	l	See data sheet RE 18350-50		

(*) Only external seals for 10 valves

1/2

Dimensions



G	А	В	С	D	Е	Hex 1	Hex 2	O-Ring dimensions	Seal kit	Н	Weight kg (lbs)	Inst. torque Nm (ft-lbs)	Flow max. I/min. (gpm)
G 1/4	17 (0.67)	5.5 (0.21)	6 (0.24)	7 (0.28)	11.3 (0.44)	3 (0.12)	3 (0.12)	Ø 9x1 (0.35x0.04)	RG09UL010000100 R931002474	3 (0.12)	0.02 (0.04)	6 (4)	15 (4)
G 3/8	18.5 (0.73)	5.5 (0.21)	7.5 (0.3)	9 (0.35)	14.8 (0.58)	4 (0.16)	3 (0.12)	Ø 10.8x1.78 (0.43x0.07)	RG02UL010000100 R931002475	3 (0.12)	0.03 (0.06)	6 (4)	30 (8)
G 1/2	22.5 (0.89)	6.5 (0.26)	9.5 (0.37)	12 (0.47)	18.5 (0.73)	6 (0.24)	5 (0.2)	Ø 14x1.78 (0.55x0.07)	RG03UL010000100 R931002476	4 (0.16)	0.04 (0.08)	10 (7)	50 (13)
G 3/4	28.5 (1.12)	7 (0.28)	14.5 (0.57)	17 (0.67)	24.1 (0.95)	8 (0.3)	8 (0.3)	Ø 18.7x2.6 (0.74x0.1)	RG04UL010000100 R931002477	5 (0.2)	0.07 (2.2)	20 (15)	80 (21)

Ordering code

0T.U4.01.00 Y Z *

Insert type - Check, ball type

Port sizes

= 09 G 1/4

= 02 G 3/8

= 03 G 1/2

= 04 G 3/4

Series 0/A to L
unchanged performances and dimensions

	CRACKING PRESSURE bar (psi)					
	G 1/4	G 3/8	G 1/2	G 3/4		
00	2.3 (33.4)	1.75 (25.4)	1.75 (25.4)	0.3 (4.4)		

	Type	Material number		
	0TU401000900000	R931002417		
	0TU401000200000	R931002418		
	0TU401000300000	R931002419		
-	0TU401000400000	R931002420		
_				

Туре	Material number

Bosch Rexroth Oil Control S.p.A. Via Leonardo da Vinci 5 P.O. Box no. 5

41015 Nonantola – Modena, Italy

Tel. +39 059 887 611 Fax +39 059 547 848 cartridges@oilcontrol.com www.boschrexroth.com © This document, as well as the data, specifications and other information set forth in it, are the exclusive property of Bosch Rexroth Oil Control S.p.a.. It may not be reproduced or given to third parties without its consent.

The data specified above only serve to describe the product. No statements concerning a certain condition or suitability for a certain application can be derived from our information. The information given does not release the user from the obligation of own judgment and verification. It must be remembered that our products are subject to a natural process of wear and aging.

Subject to change.