Check Valves

CVB0.G14 Valve Series

GAS Cartridge - 350 bar

Direct acting - Ball Type

Description

A screw-in, direct acting, ball type in-line check valve. Main use is as a blocking or load-holding device. The CVB0.G14 allows flow passage from port 1 to 2: a steel ball acts as a check and is spring-biased closed until sufficient pressure is applied at port 1 to open to 2.

The flow is blocked in the opposite direction (2 to 1).



Technical Features

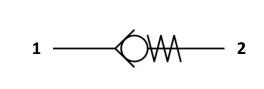
External surfaces are oxide burnished and corrosion-protected.

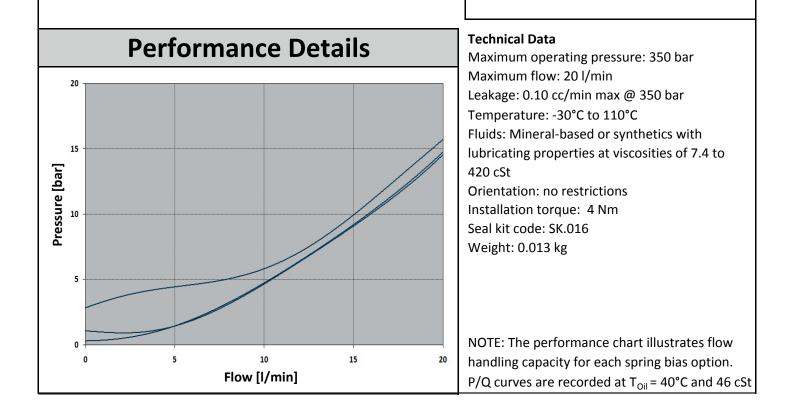
All valve parts are made of high strength steel.

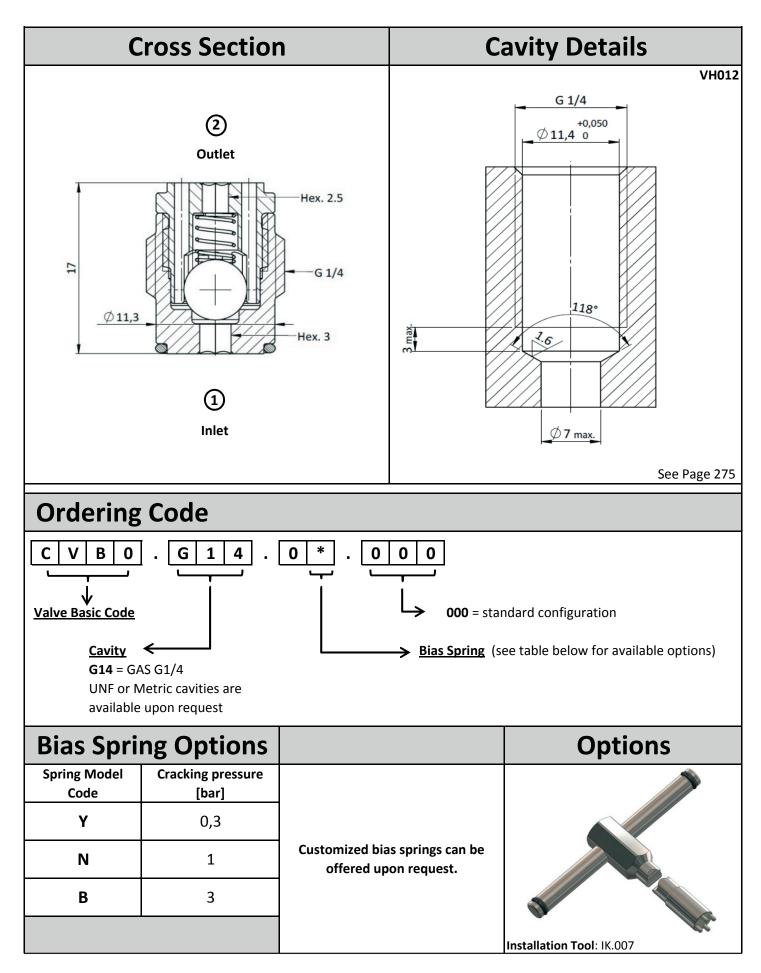
Reversed installation is possible, yet not recommended.

Compact size.

GAS cavity.







Specifications may change without notice.